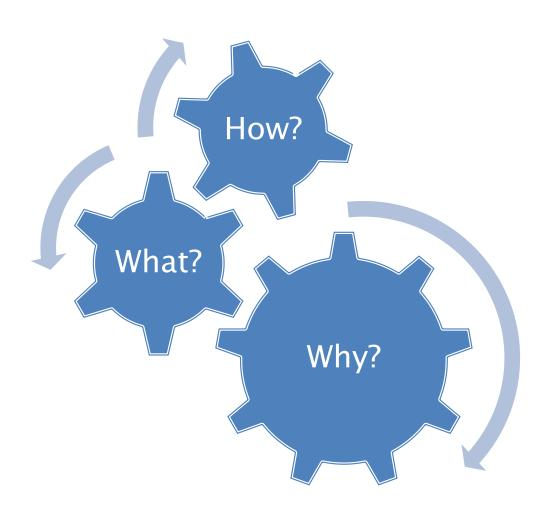


"Working together to fund Washington's future"

## Tax Alternative Model Steve Cleverdon, May 2022

Research & Fiscal Analysis

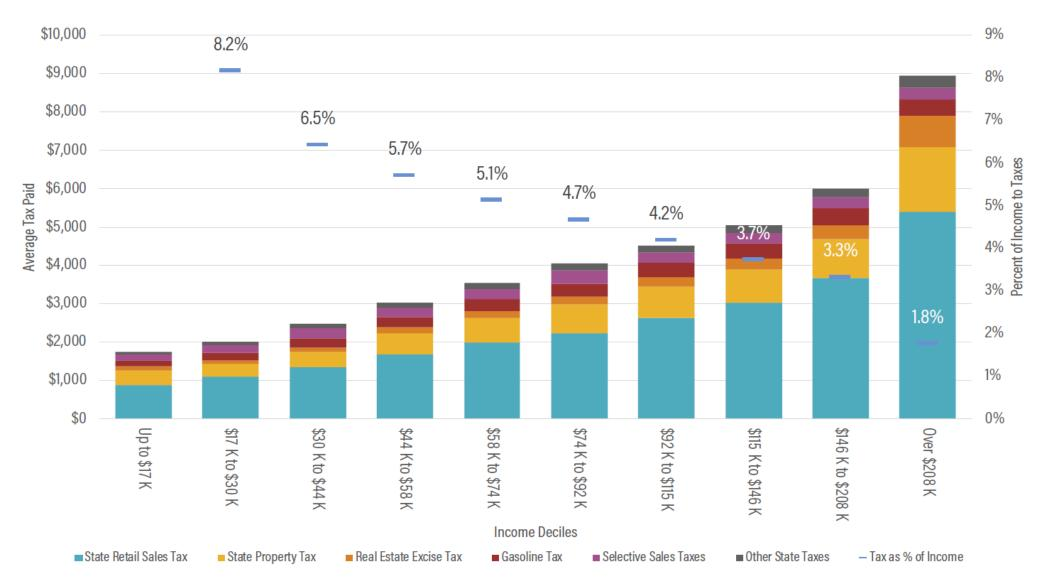




- Previously we called this model the household tax burden model.
- We are updating the model to more recent tax and income data.
- We are adding new things.



## An analysis of regressivity/progressivity





### Modeling an alternative tax code

User inputs changes

Estimated taxes paid is calculated

Impact on fairness

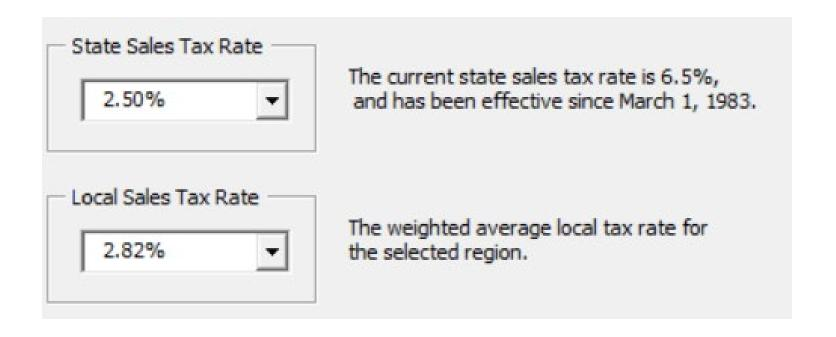


# Let's run a new scenario



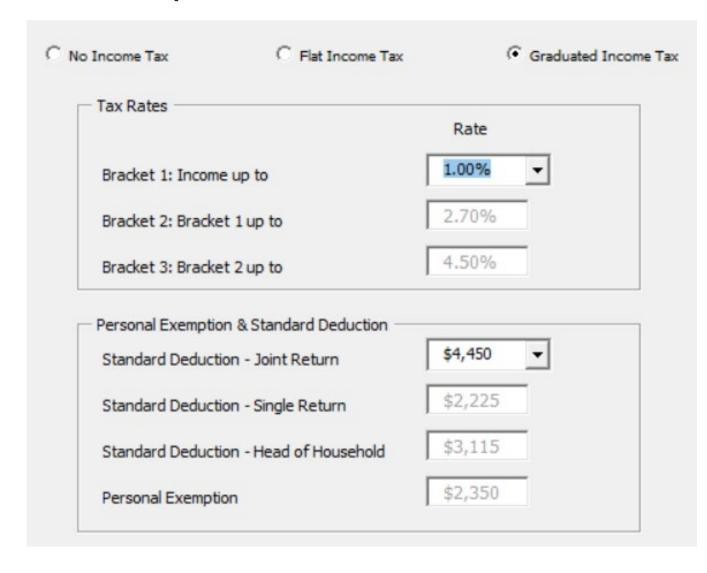
#### Lower the state retail sales tax rate

- Current rate is 6.5%
- Set the rate to 2.5%
- Will help lower income taxpayers most





#### Create a personal income tax



- Set graduated progress tax rates
- Set a standard deduction and personal exemption
- Higher income individuals pay more tax



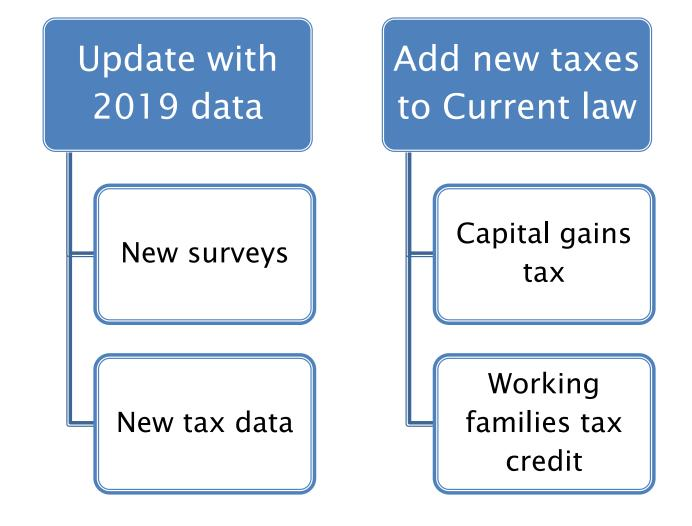
#### Estimated net impact

- Reduced taxes on the 7<sup>th</sup> decile income group and lower
- Increased taxes on the 8<sup>th</sup> decile income group and above

Difference										
2017 Household Income	\$0	\$17,000	\$30,000	\$44,000	\$58,000	\$74,000	\$92,000	\$115,000	\$146,000	\$208,000
	\$17,000	\$30,000	\$44,000	\$58,000	\$74,000	\$92,000	\$115,000	\$146,000	\$208,000	∞
Decile	1	2	3	4	5	6	7	8	9	10
	Total Tax Amount									
Alternative	\$5,938	\$6,329	\$7,909	\$10,273	\$12,231	\$14,422	\$16,593	\$19,308	\$24,243	\$53,352
Current Law	\$6,944	\$7,390	\$8,973	\$11,329	\$13,214	\$15,105	\$16,841	\$18,760	\$22,053	\$33,834
Difference	-\$1,006	-\$1,061	-\$1,065	-\$1,056	-\$983	-\$684	-\$248	\$548	\$2,190	\$19,518
	Tax as a Percent of Income									
Alternative	0.0%	12.8%	10.3%	9.7%	8.9%	8.4%	7.7%	7.2%	6.7%	5.3%
Current Law	0.0%	15.0%	11.7%	10.7%	9.6%	8.7%	7.8%	7.0%	6.1%	3.4%
Difference	0.0%	-2.2%	-1.4%	-1.0%	-0.7%	-0.4%	-0.1%	0.2%	0.6%	2.0%



#### What's new?





#### What's missing from the model?

- Tax incidence
  - Property tax passed through as rent
  - Taxes on businesses passed to consumers

- Federal personal income tax non-filers (about 10% of individuals)
  - Base data is the IRS federal income tax returns
  - Model does not contain income tax non-filers



#### Technical Advisory Group Presentations

June 2020

- Property tax focus
- Link to slides

February 2020

- General overview
- Link to slides



# Looking to the future

Tax burden by race/ethnicity